

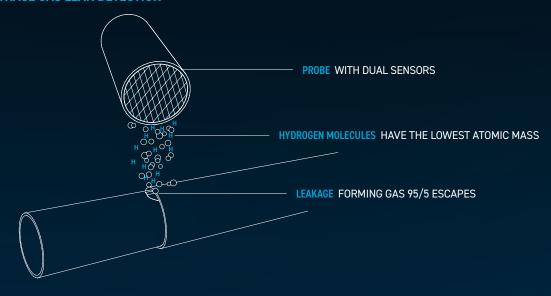


CONTENTS

02	LEAK DETECTION
14	RECOVERY, EVACUATION, CHARGING
26	QUICK-COUPLERS
30	REFRIGERANTS
32	MEASUREMENT AND DIAGNOSTIC DEVICES
36	FITTINGS
38	COMPRESSORS
40	USEFUL ACCESSORIES
44	ONLINE-SERVICE
45	IMPRINT

LEAK DETECTION

TRACE GAS LEAK DETECTION



PAGE 04 MULTI GAS LEAK DETECTOR

PAGE 08 HYDROGEN LEAK DETECTOR

PAGE 10 TRACE GAS LEAK DETECTION KITS

PAGE 12 REFRIGERANT LEAK DETECTOR

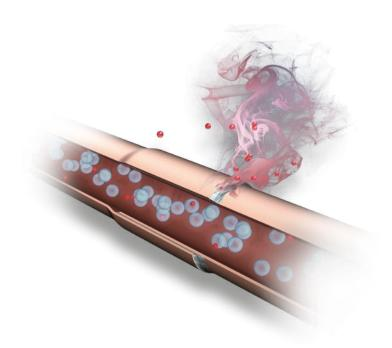
PAGE 13 NITROGEN PRESSURE TESTING

FIND THE LEAK!

THE LEAK DETECTION TECHNOLOGY DEVELOPED FOR THE INDUSTRY IS PERFECTLY TAILORED TO SERVICING APPLICATIONS, AND THEREFORE GUARANTEES LEGALLY COMPLIANT, FAST, RELIABLE AND SIMPLE LEAK DETECTION.

FOR LEAK DETECTION, the empty air conditioning system is charged with forming gas 95/5 consisting of 95 percent nitrogen and 5 percent hydrogen. Forming gas 95/5 is non-flammable, non-toxic, non-corrosive and not harmful to the environment. Hydrogen molecules have the smallest atomic mass of all the elements and can escape due to even

the smallest leak. With the aid of hydrogen leak detectors LOKTRACER TLD.500 and LOKTRACER TLD.1000, very small leakages can therefore be detected. The leak detectors react almost exclusively to hydrogen. There are therefore hardly any cross sensitivities.



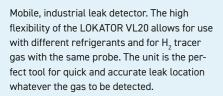
LOKTRACE IN COMPARISON TO CONVENTIONAL LEAK DETECTION METHODS

	LOKTRACE	UV dye	Electronic refrigerant leak detectors	Nitrogen and leak detection spray
Compliance with legal requirements	✓	X	X	√
Direct operability	✓	X	✓	1
Detects the smallest leakages	✓	X	✓	X
Reliability	√	√		

MULTI GAS LEAK DETECTOR

MULTI GAS LEAK DETECTOR FOR INDUSTRIAL LEAK DETECTION (HFC, HFO, R32, R600a, R290, H2 TRACER GAS)






The simple and easy to use LOKATOR VL20 is designed for small or medium size production lines of refrigeration and A/C units. Its main advantage is to very quickly find even fine leaks. The operator can set two alarm levels or select one manually. The unit gives a clear visual and audible alarm indication as soon as the leak level is exceeded. Maintenance can be done easily on-site within a few seconds.

- Shock-proof housing.
- → Intuitive interface on a 4 line LCD.
- Θ Easy maintenance and calibration.
- → Visual indication of leaks, degassing, saturation and ambient contamination.
- Permanent self-checking of power supply, probes and connections.
- Automatic zeroing with compensation of ambient contamination.
- Audible indication of leaks.

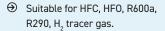
NOTE: The base unit comes without probe and without probe cable. Please select those articles from the following tables.





PROBE





- → Plug and play.
- igoplus Red LED indicates a leak.
- universal sensor and sniffing pipe.

Article no.	Article name	Description
L14004341	LOKATOR VL20-CSU-U	Universal probe

Technical data

Sniffing pipe:

 $0.5~\mathrm{g/yr}$ for HFC and HFO Sensitivity: $0.5\;g$ /yr for R600a and R290 1x10-5 cc/s for H2/N2 or 1 g/yr R134a equivalent

Flexible (130 mm)

Also available separately

Article no.	Article name	Description
L14004343	LOKATOR VL20-DB-U	Detection block with universal sensor
L14004344	LOKATOR VL20-SP13	Sniffing pipe



PROBE CABLE



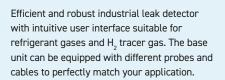
Cable for connecting the base unit to the probe.

Article no.	Article name	Description
L14004342	LOKATOR VL20-C2P6B-2.5M	Probe cable (2.5 m)

MULTI GAS LEAK DETECTOR

MULTI GAS LEAK DETECTOR FOR INDUSTRIAL LEAK DETECTION (HFC, HFO, R32, R600a, R290, H2 TRACER GAS)

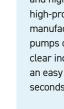




The LOKATOR VL30 is designed for quick and highly accurate leak detection on high-productivity production lines, such as manufacturing of domestic refrigerators, heat pumps or A/C split units. The unit gives a clear indication of the leak size and it allows an easy maintenance on-site within a few seconds.

- Shock-proof housing.
- → Intuitive interface on a 4 line LCD.
- ⊕ Easy maintenance and calibration.
- → Visual indication of leaks, degassing, saturation and ambient contamination.
- $\ensuremath{\ensuremath}\amb}\amb}\amb}}}}}}}}}}}}}}$ probes and connections.
- igoplus Automatic zeroing with compensation of ambient contamination.
- Audible indication of leaks with adjustable volume.

NOTE: The base unit comes without probe and without probe cable. Please select those articles from the following tables.



Article no.	Article name	Description
L14004338	LOKATOR VL30-BU	Base unit
Technical da	ta	
Warm-up tim	ne:	180 sec.
Reaction time		1 sec.
Operating ter	mperature:	10 °C - 40 °C
Interface DB ^o	9:	Logical signal output 0 V – 5 V
Power suppl	y:	110 V-250 V, 50/60 Hz
Power consu	imption:	50 W
L x H x D in r	nm:	300 x 150 x 200
		Approx. 3.5 kg



REFRIGERANT PROBE / HYDROGEN PROBE





- igotimes Selective (only hydrogen probe).
- Plug and play.
- → Red LED indicates a leak.
- $oldsymbol{\Theta}$ Probe consists of suction block, sniffing pipe and sensor cell.

Article no.	Article name	Description
L14004346	LOKATOR VL30-CSU-REF ①	Refrigerant probe
L14004311	LOKATOR VL30-CSU-H2 ②	Hydrogen probe

Technical data

Sensitivity (refrigerant probe):	0.5 g/yr for R290, HFC, HFO
	and 0.05 g/yr for R600a
Sensitivity (hydrogen probe):	3x10-6 cc/s or 0.3 g/yr R134a equivalent
Sniffing pipe:	Semi rigid (150 mm)

Also available separately

Article no.	Article name	Description
L14004332	LOKATOR VL30-SB	Suction block
L14004348	LOKATOR VL30-SRSP13	Sniffing pipe
L14004334	LOKATOR VL30-C-REF	Refrigerant sensor cell
L14004333	LOKATOR VL30-C-H2	Hydrogen sensor cell

PROBE CABLE



Cable for connecting the base unit to the probe.

Article no.	Article name	Description
L14004336	LOKATOR VL30-C2P6B-2.5M	Probe cable (2.5 m)
L14004347	LOKATOR VL30-C2P6B-5M	Probe cable (5 m)
L14004347	LUKATUR VL3U-G2P6B-5M	Probe cable (5

HYDROGEN LEAK DETECTOR

HYDROGEN LEAK DETECTOR





- → Developed especially for refrigeration and air conditioning technology.
- Made in Germany.
- unique dual sensors.
- → Very low cross sensitivity to external
- igoplus Incremental approximation of major leaks (zero tracking).
- igoplus Automatic sensor cleaning.
- igotage No pump or filter due to diffusion technology.
- igoplus Acoustic and optical alarm.

Article no.	Article name	
L13005099	LOKTRACER TLD.500	
Technical data		
Time to operat	oility:	< 60 s
Reaction time:		1 to 2 s
Operating time	:	Approx. 5 h
Power supply:		Rechargeable batteries
Also available	separately	
Article no.	Article name	Description
		Mains charger

HYDROGEN LEAK DETECTOR WITH LEAKAGE RATE DISPLAY





Additional performance features compared to LOKTRACER TLD.500:

- Robust aluminium housing.
- ⊕ Recovery pump enables leak detection even through floor screed and foam.
- Swift, safe leak detection through "Search Mode".
- ⊕ ppm measurement of leak rate through "Analysis Mode".

Article no.	Article name	
L13005244	LOKTRACER TLD.1000	
Technical data		
Time to operab	ility:	< 60 s
Reaction time:		1 to 2 s
Operating time	.:	Approx. 5 h
Power supply:		Ratteries
Also available	separately	
Article no.	Article name	Description
L14004385	PA-TLD.1000	Mains charger

TRACE GAS LEAK **DETECTION KITS**

CARRY CASE KIT FOR TRACE GAS LEAK DETECTION IN VEHICLE AIR CONDITIONING SYSTEMS



- ⊕ Complete kit for trace gas leak detection in vehicle air conditioning systems, in a robust carry case.
- → Pressure reducer connection: W21,8-14 with left-handed thread.

Article no.	Article name	Description
L13005139	LOKBOX TG-AUTO-500	With LOKTRACER TLD.500
Also available s	eparately	

Article no.	Article name	Description
L14003951	PR-TG.10 W21,8-14	10 bar (150 psi) pressure reducer
L13005015	PA-1/LT.10	Manifold gauge 10 bar (150 psi)
_13004971	HDS-A-G+G-3000-Y	Charging hose
_13002909	HDS-J-G+G-3000-Y	Charging hose
_14002502	QC-134a-BM	Low pressure quick-coupler
_14002503	QC-134a-RM	High pressure quick-coupler

CYLINDER TROLLEY KIT FOR TRACE GAS LEAK DETECTION IN VEHICLE AIR CONDITIONING SYSTEMS



- ⊕ Complete kit for trace gas leak detection in vehicle air conditioning systems.
- standard 10 l or 20 l gas cylinders.
- The gas cylinder pictured is not included.
- → Pressure reducer connection: W21,8-14 with left-handed thread.

Article no.	Article name	Description
L13005004	LOKTRACE KA-500 W21,8-14	With LOKTRACER TLD.500
Also available	congrately	

Description

Cylinder trolley

Charging hose

Charging hose

Dust cover

Manifold gauge 10 bar (150 psi)

Low pressure quick-coupler

High pressure quick-coupler

Article name

PA-1/LT.10

QC-134a-BM

QC-134a-RM

HDS-A-G+G-3000-Y

HDS-J-G+G-3000-Y

LOKTRACE KA.DC

CT.10/20

Article no.

L14003939

L14003951

L13005015

L13004971

L13002909

L14002502

L14002503

L14003969

QUICK-COUPLER FOR HF0-1234YF



- ⊕ Enables the connection of LOKTRACE leak detection kits in vehicle air conditioning systems with the refrigerant HFO-1234yf.
- igoplus An A-1234 fitting is also required to connect to the charging hose of the LOKTRA-CE leak detection kit.
- → Tested according to SAE J2888 (1234yf).
- ⊕ Connection: M12 x 1,5.

Article no.	Article name	Description
L14004188	QC-1234YF-BF	Low pressure quick-coupler
L14004187	QC-1234YF-RF	High pressure quick-coupler

FITTING M12X1,5 M - 1/4" SAE M



To connect LOKTRACE leak detection kit charging hoses with quick-couplers for HF0-1234yf.

Article no.	Article name
L14004189	A-1234

CARRY CASE KIT FOR TRACE GAS LEAK DETECTION IN REFRIGERATION AND AIR CONDITIONING SYSTEMS



- ⊕ Complete kit for trace gas leak detection in refrigeration and air conditioning systems, in a robust carry case.
- Pressure reducer connection: W21,8-14 LH with left-handed thread.

Article no.	Article name	Description
L13005038	LOKBOX TG-HVAC-500	With LOKTRACER TLD.500
L13004643	LOKBOX TG-HVAC-1000	With LOKTRACER TLD.1000

Article no.	Article name	Description
L14003411	PR-H2.50	50 bar (750 psi) pressure reduce
L13005037	PA-1/LT.50	Manifold gauge 50 bar (750 psi
L13004971	HDS-A-G+G-3000-Y	Charging hose
L13002909	HDS-J-G+G-3000-Y	Charging hose

REFRIGERANT LEAK DETECTOR

ELECTRONIC REFIGERANT LEAK DETECTOR



LOKATOR RLD5



- igoplus Suitable for HC, PFC and HFC refrigerants.
- → Made in Germany.
- (in accordance with EN14624, SAEJ1627 and E85-22).
- $oldsymbol{\Theta}$ Incremental approximation of major leaks (zero tracking).
- Automatic sensor cleaning.
- No pump or filter due to diffusion technology.

- ⊕ Conforms to EC regulations 1516/2007 and DIN 378.

< 60 >
1 to 2 s
Approx. 5 h
Rechargeable batteries
Description
Mains charge

NITROGEN PRESSURE TESTING

NITROGEN PRESSURE REDUCER 10 bar (150 psi)



Pressure reducer for carrying out pressure testing up to 10 bar (150 psi) in refrigeration and air conditioning systems.

Article no.	Article name	Description
L14000039	PR-N2.10	Nitrogen pressure reducer 10 bar (150 psi)

LEAK DETECTION SPRAY



- $\ensuremath{\ens$ under pressure.
- by the skin.
- → DIN-DVGW tested.

Article no.	Article name	Contents
L14000823	LS-400	400 ml

RECOVERY, EVACUATION, CHARGING

VACUUM METER



PAGE 15 RECOVERY UNITS

PAGE 16 VACUUM PUMP STATIONS

PAGE 17 VACUUM PUMPS

PAGE 18 MANIFOLD GAUGES

PAGE 20 GAUGES & VACUUM METERS

PAGE 22 CHARGING DEVICE

PAGE 23 DIGITAL SCALES

PAGE 24 CHARGING HOSES

RECOVERY UNITS

COMPACT RECOVERY UNIT



- → World's smallest, fully adequate recovery unit for all common, non-flammable refrigerants (excluding NH₃).
- Safety pressure limiter with automatic reset function.
- → Simple 2-valve control.
- → Oil-free compressor for the disposal of liquid and gaseous refrigerants.
- Integrated dirt filter.

Article no.	Article name
L14004102	RG3000E

Technical data

Connections:

Pressures in:

Power supply:

Safety pressure limiter:

L x H x D in mm (inch):

recrimed data	
Recovery capacity (gaseous):	7 kg/h (15.4 lbs/h)
Recovery capacity (liquid):	40 kg/h (88.2 lbs/h)
Connections:	1/4" SAE
Safety pressure limiter:	38 bar (550 psi)
Pressures in:	bar and psi
Power supply:	220/240 V - 50/60 Hz
LxHxD in mm (inch):	310 x 235 x 175 (12.2 x 9.25 x 6.9)
Weight:	8 kg (17.64 lbs)

RECOVERY UNITS



- ⊕ Compact recovery unit for all common, non-flammable refrigerants (excluding NH₂).
- → Made in USA.
- Oil-free 1/2 PS compressor.
- igoplus Switches off automatically after process ends.
- → With "Technical Inspection Association type" test.

Article no.	Article name	
L14003138	RG-69000-220 TÜV	
Technical data	a e e e e e e e e e e e e e e e e e e e	
Recovery capa	acity (gaseous):	30 kg/h (66.14 lbs/h)
Recovery cana	acity (liquid):	8/4 kg/h (185 2 lhs/h)

1/4" SAE

38 bar (550 psi)

220/240 V - 50/60 Hz

432 x 254 x 305 (17 x 10 x 12)

bar and psi

16 kg (2.2 lbs)

VACUUM PUMP STATIONS

VACUUM PUMP STATION WITH VACUUM PUMP RD.2D



- For the evacuation and charging of refrigerant circuits.
- 2-stage vacuum pump RD.2D (35 l/min).
- diameter.
- Compartment for refrigerant scales.
- 2 charging hoses 1.5 m (39.4").

Article no.	Article name	Low pressure gauge H	gh pressure gauge
L13001863	VPS-RD.2D/MN-01/MH-01/V80	R600a	R600a
L13005316	VPS-RD.2D/MN-11/MH-11/V80	R290, R600a	R290, R600a
Article no.	Article name	Low pressure gauge H	gh pressure gauge
L13001851	VPS-RD.2D/MN-01/MN-07/V80	R600a	R134a
Technical dat	a		
recrimical dat			
	J'.	220	0/240 V - 50/60 Hz
Power supply L x H x D in r)/240 V - 50/60 Hz (13.6 x 10.4 x 14.2)

VACUUM PUMP STATION WITH VACUUM PUMP DIP-402



- igoplus For the evacuation and charging of refrigerant circuits.
- 2-stage vacuum pump DIP-402 (80 l/min).
- Gauge with 80 mm (3.15") diameter.
- ⊕ Compartment for refrigerant scales.
- 2 charging hoses 1.5 m (39.4").

Article no.	Article name	Low pressure gauge	High pressure gauge
L13005289	VPS-DIP-402/MN-11/MH-11/V80	R290, R600a	R290, R600a
Technical dat	а		
Technical dat Power supply	-	2	220/240 V - 50/60 Hz
.commout dat	<u>.</u>		220/240 V - 50/60 Hz (16.93 x 10.6 x 14.17)

VACUUM PUMPS

VACUUM PUMP RD.2D



Has a gas ballast valve and thermal overload protection.

Article no.	Article name	
L14002963	RD.2D	
Technical data	1	
Capacity:		35 l/min
Final partial p	ressure:	0.01 mbar (0.15 psi)
Connection po		120 Watt
Power supply		220/240 V - 50/60 Hz
LxHxDinm	ım (inch):	247 x 110 x 210 (9.72 x 4.33 x 8.27)
Weight:		6 kg (13.23 lbs)

VACUUM PUMP DIP-402



Has a gas ballast valve and thermal overload protection.

L14001731 DIP-402	
Technical data	
Capacity:	80 l/mir
Final partial pressure:	0.01 mbar (0.15 psi
Connection power:	300 Wat
Power supply:	220/240 V - 50/60 Hz
L x H x D in mm (inch):	285 x 150 x 260 (11.22 x 5.9 x 10.24)
Weight:	10 kg (22.05 lbs

Article no.

Article name

MINERAL VACUUM PUMP OIL



1 litre mineral vacuum pump oil.

Article no.	Article name	For vacuum pumps
L13003161	M032	RD.2D
L14000010	M068	DIP-402

MANIFOLD GAUGES

1-VALVE MANIFOLD GAUGES



Gauge with 80 mm (3.15") diameter.

Article no.	Article name	For refrigerant
L13002106	PA-1/MN-01	R600a

2-VALVE MANIFOLD GAUGES



Gauges with 80 mm (3.15") diameter.

Article no.	Article name	For refrigerant
L13001562	PA-2/MN-01/MH-01	R600a

BASIC BODY FOR 1-VALVE MANIFOLD GAUGE



Basic body for a manifold gauge.

Article no.	Article name	Description
L14000837	PA-1/H/GK	Basic body for 1valve manifold gauge HD

BASIC BODY FOR 2-VALVE MANIFOLD GAUGE



Basic body for manifold gauges.

Article no.	Article name	Description
_14000833	PA-2/GK	Basic body for 2-valve manifold gauge

BASIC BODY FOR 5-VALVE MANIFOLD GAUGE



Basic body for manifold gauges.

Article no.	Article name	Description
L14000835	PA-5/GK	Basic body for 5-valve manifold gauge

COMPLETE DIAPHRAGM SET FOR MANIFOLD GAUGES



Consists of:

- Diaphragm.
- igotharpoonup Spring.
- Brass head.
- → Brass ring.

Article no. Article name L14000137 WK-G03

DIAPHRAGM SET FOR MANIFOLD GAUGES









Article no.	Article name	Description
L14000493	WK-07H	HIGH
L14000494	WK-07L	LOW
L14000272	WK-07R	REF
L14000492	WK-07V	VAC

GAUGES & VACUUM METERS

LOW PRESSURE GAUGE



- Adjustable and vibration-free.
- → Diameter 80 mm (3.15").
- ⊕ Connection thread 1/8" NPT.

Article no.	Article name	For refrigerant	Scale [bar]	Scale [psi]
L14000690	MN-01	R600a	-1 to 3	-14.5 to 42
L14000696	MN-07	R134a	-1 to 10	-14.5 to 140
L14002928	MN-11	R290, R600a	-1 to 10	-14.5 to 140

HIGH PRESSURE GAUGE



- igoplus Adjustable and vibration-free.
- → Diameter 80 mm (3.15").
- ⊕ Connection thread 1/8" NPT.

Article no.	Article name	For refrigerant	Scale [bar]	Scale [psi]
L14000697	MH-01	R600a	-1 to 10	-14.5 to 140
L14000703	MH-07	R134a	-1 to 30	-14.5 to 450
L14002929	MH-11	R290, R600a	-1 to 30	-14.5 to 430

VACUUM METER



- → Precision scale from 0 to 1000 mbar.
- → Diameter 80 mm (3.15").
- ⊕ Connection thread 1/8" NPT.

Article no.	Article name
L14000704	V80

DIGITAL VACUUM METER



- $\ensuremath{\ens$ between 0 mbar and 16 mbar.
- igoplus Trend display (rising or sinking pressure) where there is more than 16 mbar.
- Auto switch off after 10 minutes, if the measurement value is greater than 16 mbar.
- $\ensuremath{\ens$

L14001096	VG64	
Technical data		
Measuring rang	e:	0 to 16 mbar (0 to 12000 Microns
Resolution:	0.001 mbar (whe	re measurement value < 0.260 mbar
	1 micron (wher	e measurement value < 200 microns
Accuracy:	± 10 % (where	measurement value < 1000 microns
Display updates	:	2 x per second
Units:	[micron], [psi], [inHg], [mbar] [Pascal], [torr], [mTorr
Overpressure p	rotection:	Up to 20 bar (290 psi
Connections:		1/4" SAE
Working temper		2 °C to 52 °C (35 °F to 125 °F
Power supply:		1 x 9 V alkaline battery (not included
Operation time:		Approx. 35 h
Dimensions, va	cuum meter (L x W x H):	140 x 76 x 32 mm
		(5.51" x 2.99" x 1.26")
Weight, vacuum	meter	190 g (6.7 oz

CHARGING DEVICE

CHARGING DEVICE





Portable charging device for precise charging of refrigerant circuits.

Article no.	Article name
L13005734*	LOKBOX FE charging device

icle no.	Article name	Description
000009	16-C	Quick-coupler
005321	EV-600a	Extraction valve
000953	FE-600a-SK	PVC hose - 1.1 m (3.61")
000950	FE-600a-ESK	Discharge hose - 5 m (16.4")
000244	121/T-VK	Ball valve
001971	HDS-A-G+G-260	Charging hose
000131	NRV-6	Non-return valve
001521	HFFB-1	Holder for liquid charging

*Suitable refrigerant cartridges can be found on page 31.

DIGITAL SCALES

COMPACT DIGITAL SCALES



- For precise removal of refrigerant from cartridges or aluminium compressed gas cylinders.
- Developed especially for VULKAN by SOEHNLE PROFESSIONAL, the leading company in measurement and weighing technology.
- igotharpoonup Straightforward operation with three buttons.
- → Easily readable LCD display: Digit height 20 mm.
- → Without zero-tracking.
- Without automatic switch off.
- ⊕ Unit toggle switch g/lb.
- Robust aluminum housing.
- → Battery operated 1 x 9V block*.
- Working temperature: 0 °C to 40 °C.

Article no.	Article name	
L14003840	DSL 5000	
Technical data	a	
Weighing ran	ge:	5,000 g
Intervals:		1 g
Platform size	:	150 x 120 mm
Dimonsions (L x W x H):	170 x 150 x 40 mm
וווופווטוטווט (

* (not included)

DIGITAL SCALES



- removal amounts or refrigerant charging
- ⊕ Robust weighing platform with overload protection.
- → Separate operating and display unit with large display.
- → Saves last weight display.
- ⊕ Easy adjustment through integrated spirit level.
- USB connection.
- igoplus Delivered in a robust plastic case.

Article no.	Article name	
L14001836	SC 98210	
Technical dat	a	
Weighing ran	ge:	110 kg (242.51 lbs)
Resolution:		0.01 kg (0.02 lbs)
Weight units:		[kg], [lbs], [oz]
Accuracy:		± 0.01 kg, ± 0.01 lbs, ± 0.16 oz
Working tem	perature range:	0 °C to 49 °C (32 °F to 120 °F)
Platform size	:	220 x 220 mm (8.66" x 8.66")
	/: /:	9 V alkaline battery

CHARGING HOSES

CHARGING HOSE: 1/4" SAE CONNECTIONS (STRAIGHT)



Connections

- → 1/4" SAE F straight with valve opener.
- → 1/4" SAE F straight.

Article no.	Article name	Description
L13002285	HDS-A-G+G-600-B	600 mm, blue
L13002286	HDS-A-G+G-600-R	600 mm, red

CHARGING HOSE: 1/4" SAE CONNECTIONS (1 X STRAIGHT, 1 X 45°)



Connections

- → 1/4" SAE F with 45° elbow and valve opener.
- → 1/4" SAE F straight.

Article no.	Article name	Description
L13002023	HDS-A-G+W-1500-B	1500 mm, blue
L13002024	HDS-A-G+W-1500-R	1500 mm, red
L13002154	HDS-A-G+W-1500-Y	1500 mm, yellow
L13002114	HDS-A-G+W-1800-B	1800 mm, blue
L13002115	HDS-A-G+W-1800-R	1800 mm, red
L13002116	HDS-A-G+W-1800-Y	1800 mm, yellow

CHARGING HOSE ACCESSORIES

BALL VALVE





REPLACEMENT SEALS MADE OF PLASTIC



VALVE OPENER





VALVE CORE



Article no.	Article name
L14000113	E-6200a

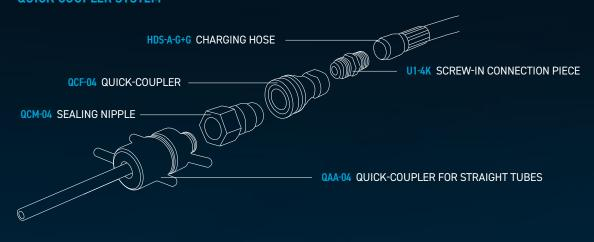
VALVE CORE REMOVER WITH 3 VALVE CORES



Article no.	Article name	
L14000013	E-6200	

QUICK-COUPLERS

QUICK-COUPLER SYSTEM



PAGE 27 QUICK-COUPLERS

QUICK-COUPLERS

1234YF QUICK-COUPLER, CONNECTION M12 X 1.5



- leak detection kits in vehicle air conditioning systems with the refrigerant HF0-1234yf.
- An A-1234 fitting is also required to connect to the charging hose of the LOKTRACE leak detection kit.
- → Tested according to SAE J2888 (1234yf).
- ⊕ Connection: M12 x 1,5.

Article no.	Article name	Description
L14004188	QC-1234YF-BF	Low pressure quick-coupler
L14004187	QC-1234yf-RF	High pressure quick-coupler

R134a QUICK-COUPLERS



- ⊕ Connection 1/4" SAE M.
- → Tested according to SAE J497 (R134a).

Article no.	Article name	Description
L14002502	QC-134A-BM	Low pressure quick-coupler
L14002503	QC-134a-RM	High pressure quick-coupler

R134a QUICK-COUPLERS



- Onnection M14 x 1,5.
- → Tested according to SAE J497 (R134a).

Article no.	Article name	Description
L14002484	QC-134a-RF	High pressure quick-coupler

EXTENSION FOR R134a HIGH PRESSURE SERVICE PORT



To extend high pressure service ports that are difficult to access e.g. for BMW E60 (5 Series), Volvo S80 and some Ford models.

Article no.	Article name
L14002876	QC-134A

QUICK-COUPLERS

QUICK-COUPLER FOR SCHRADER VALVES



- igoplus To open Schrader valves without a loss of refrigerant.
- igotimes When the quick-coupler is removed, the hose is sealed by the valve.
- igoplus No valve opener is required in the end of the hose.

Article no.	Article name	Description	
L14000009	16-C	1/4" SAE M, straight	
L14000053	17-C	1/4" SAE M, 90° angle	
L14002678	27-C		
		O Ding for 1/ C and 17 C	
Available sepa	OR-16C	0-Ring for 16-C and 17-C	
L14000264 L14000265	OR-16C 16-C/D	Seal for 16-C and 17-C	
L14000264 L14000265	OR-16C		
	OR-16C 16-C/D	Seal for 16-C and 17-C	

QUICK-COUPLER FOR STRAIGHT TUBES



- igoplus For clamping straight tubes.
- → Seals at tube intersection and around entire tube circumference.
- → Suitable for pressure tests and evacuation as well as refrigerant charging.

0 111111	PCV-600-Z-HNBR	L14001633
6,35 mm (1/4")	PCV-630-2-HNBR	L14001849
		Technical data
Up to 0.013 mbar (10 micron)		Vacuum-tight
Up to 45 bar (650 psi)	nt	Pressure resistan
-20 °C to 80 °C (-4 °F to 176 °F)	ature	Working tempera
20 0 10 00 0 (1 1 10 170 1)		
19 mm (3/4")	ength	Minimum tube le

For ø

Article name

QUICK-COUPLER FOR STRAIGHT TUBES



- → For clamping straight tubes.
- → Seals around entire tube circumference.
- conditioning systems.
- → Suitable for pressure tests and evacuation as well as refrigerant charging.

For ø	Article name	Article no.
2 mm	SK-40-2	L13002869
5 mm	SK-40-5	L13001369
6 mm	SK-40-6	L13001368
6.35 mm (1/4")	SK-40-6,35	L13001406
8 mm (5/16")	SK-40-8	L13001431
10 mm	SK-40-10	L13001312

Technical data

Article no.

Vacuum-tight	Up to 0.013 mbar (10 micron)
Pressure resistant	Up to 52 bar (754 psi)

For ø

6 mm

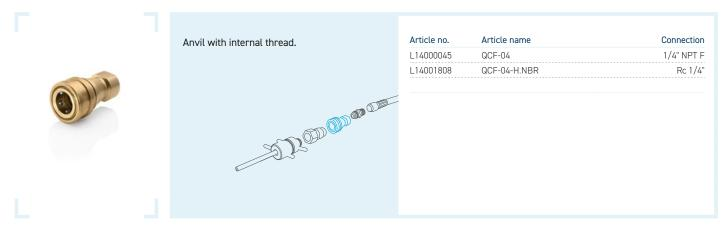
Seal

Seal

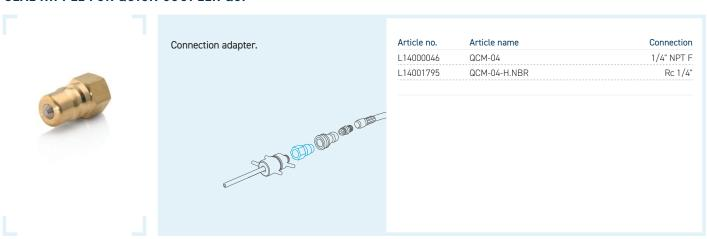
Quick-coupler insert

Quick-coupler insert


QUICK-COUPLER FOR SEAL NIPPLE QCM



SEAL NIPPLE FOR QUICK-COUPLER QCF

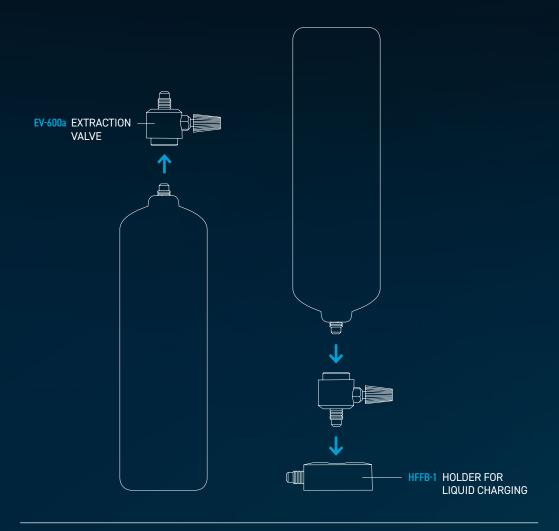


QUICK-COUPLER FOR STRAIGHT TUBES



REFRIGERANTS

RECOVERY



PAGE 31 REFRIGERANTS

REFRIGERANTS

R290 REFRIGERANT CARTRIDGE



R600a REFRIGERANT CARTRIDGE



EXTRACTION VALVE FOR R290 CARTRIDGES



EXTRACTION VALVE FOR R600a CARTRIDGES



HOLDER FOR LIQUID CHARGING



Article no. Article name L13001521 HFFB-1

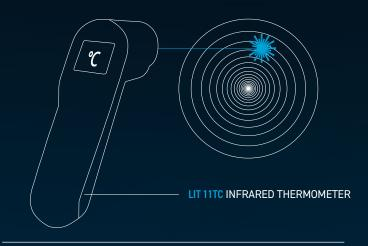
ADAPTER FOR NON-FLAMMABLE REFRIGERANT



Article no. Article name Connections L14000689 W21,8-14 W21,8-14 x 1/4" SAE M

MEASUREMENT AND DIAGNOSTIC DEVICES

INFRARED THERMOMETER



PAGE 33 INFRARED THERMOMETER

PAGE 34 DIGITAL QUICK RESPONSE THERMOMETER

PAGE 35 PROBE

PAGE 35 TEMPERATURE LOGGER

INFRARED THERMOMETER

INFRARED THERMOMETER





- igoplus For precise, non-contact temperature measurement on non-reflective surfaces.
- With additional K-type thermocouple.

Article no.	Article name
L14002969	LIT 11TC

Optical resolution:	11:1
Temperature range:	-60 °C to 500 °C (-76 °F to 932 °F)
Resolution:	0.1 °C (0.1 °F)
Accuracy:	± 1 °C (1.8 °F)
Emission coefficient:	0.95 adjustable
K-type thermocouple:	Yes (probe included)
Probes included in the temperature range:	14 °C to 250 °C (57 °F to 482 °F)
Total temperature range:	·64 °C to 1400 °C (-83 °F to 2552 °F)
Temperature accuracy:	± 1% or 2 °C (3.6 °F)
Display:	LCD, lit
Automatic switch off:	Yes
Power supply:	2 x AA batteries (included)
Weight:	179 g (6.31 oz)
Dimensions: 175	x 39 x 71 mm (6.89" x 1.54" x 2.80")

DIGITAL QUICK RESPONSE THERMOMETER

DIGITAL QUICK RESPONSE THERMOMETER



Digital quick response thermometer, freely combinable with the probes shown on the right.

- Digital quick response thermometer.
- → Alkaline battery 9 V.

Article no.	L14000527	L14000817
Article name	GTH-1150	GTH-1160
Technical data		
Probe (not included):	1	1
Number of measuring ranges:	1	2
Measuring range 1:	-50 °C to 1150 °C	-50 °C to 1150 °C
Measuring range 2:	-	-50 °C to 199.9 °C
Accuracy of measuring range 1:	± 1.0%: 20 °C to 550 °C; 920 °C to 1150 °C ± 1.5%: 550 °C to 920 °C	920 °C to 1150 °C
Accuracy of measuring range 2:	=	± 1.0%: 20 °C to 199 °C
Resolution of measuring range 1:	1 ℃	1 °C
Resolution of measuring range 2:	-	0,1 °C
Temperature difference measurement:	No	No
	0 °C to 45 °C	0 °C to 45 °C
Working temperature:	(32 °F to 113 °F)	(32 °F to 113 °F)
Power supply:	1 x 9 V alkaline battery	1 x 9 V alkaline battery
Dimensions (L x W x H):	106 x 67 x 30 mm (4.17" x 2.64" x 1.18")	106 x 67 x 30 mm (4.17" x 2.64" x 1.18")
Weight (including battery):	150 g (5.29 oz)	150 g (5.29 oz)

CARRY CASE KIT INCLUDES PROBE



- $igoplus \$ Digital quick response thermometer.
- Probe GTF-300 GS.
- Alkaline battery 9 V.
- Plastic carry case.

Article no.	Article name	Description
L13001858	K GTH-1160	Carry case kit includes probe

PROBE AND **TEMPERATURE LOGGER**

PROBE FOR DIGITAL QUICK RESPONSE THERMOMETER

PROBE FOR DIGITAL QUICK RESPONSE THERMOMETER



Article no.	Article name
L14001898	GOF 500
Technical data	
Measuring range:	-265 °C to 500 °C
	(-445 °F to 932 °F)
	(440 1 10 702 1)
Area of application:	
Area of application:	



L14000889	GTF-300 G
Technical data	
Measuring range:	-65 °C to 400 °C
	(-85 °F to 752 °F
Area of application: G	ases, solid surfaces
Area of application: G	ases, solid surfaces (not just liquids

TEMPERATURE LOGGER



Standalone USB-based mini-data logger for measurements in critical climatic conditions.

Performance features

- → Delayed start or recording review via a push button.
- ⊕ Temperature alarm with optical display on request.
- igoplus User can select stop when memory is full, or memory roll-over for continuous recording.
- Real-time monitoring.
- USB connection.
- Windows compatible software.

Scope of supply

- SL 300 T temperature logger.
- igoplus Windows-based software compatible with 98SE, ME, 2000, XP, VISTA 32-bit Version (not compatible with Windows 95, NT, VISTA 64-bit Version, Windows 7 and Windows 10).
- USB connection cable.
- 3 V alkaline batteries.

Article no. Article nan	ne Description
L14003035 SL 300 T	Temperature logger
Technical data	
Measuring points:	44.344
Measuring points.	44,044
Sampling rate:	1 second to 18 hours

Temperature accuracy: \pm 0.5 °C (1 °F)

Temperature resolution: 0.01 °C (0.02 °F) Calibration: One-point offset calibration through software

Time Accuracy: ± 100 ppm at 24 °C (75.2 °F)

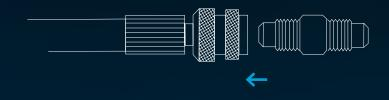
Dimensions (L x W x H): 76 x 40 x 15 mm (2.99" x 1.57" x 0.59")

Power supply: 3 V lithium battery (CR 2035)

Battery lifespan: Approx. 6 years

FITTINGS

FITTINGS



PAGE 37 FITTINGS

FITTINGS

SCREW-IN CONNECTION PIECE





SCREW-ON CONNECTION PIECE



Article no. Article name Connections L12002418 U1-7K Rc 1/4" - 1/4" SAE M

ELBOW CONNECTORS






SLEEVES



Article no. Article name Connections L14000445 U4-4 1/4" SAE F - 1/4" SAE F

COMPRESSORS

COMPRESSOR



PAGE 39 R600a COMPRESSORS

PAGE 39 COMPRESSOR PRESSURE TESTING DEVICE

COMPRESSORS AND COMPRES-SOR PRESSURE TESTING DEVICE

R600a COMPRESSORS



- → For refrigeration and freezer devices.
- ① Complete with all electrical parts as well as rubber feet and humidifier tray.
- The compressors are compatible with other types of compressors (see compatibility chart).
- Power supply: 220/240 V, 50 Hz.
- The compatibility list was created based on the manufacturer information. We therefore recommend that only the compressors specified are used; and exclude all liability for consequential damages where any other

Article no.	L14000485	L14000483	L14000482
Article name	C-R600a-1/4	C-R600a-1/6	C-R600a-1/8
Technical data			
PS:	1/4	1/6	1/8
Refrigeration capacity kcal/h:	100	116	104
Refrigeration capacity watts:	233	135	121
Volumetric delivery cm³:	14.28	7.96	7.23
Nom. power consumption watts:	175.0	102.0	91.0
Dimensions L x W x D mm (inch):	220 x 250 x 180 (8.66 x 9.84 x 7.09)	180 x 220 x 150 (7.09 x 8.66 x 5.91)	170 x 230 x 150 (6.69 x 9.06 x 5.91)
Weight kg (lbs):	10.7 (23.6)	7.7 (17.0)	7.1 (15.7)
Compatible with			
Aspera	NBM1118Y	BPK1111Y	BPK1084Y
Danfoss	NLE15K/NL15K	TLES9K/TLS9K	TLES7K/TLS7K
Elektrolux	HP16AH	HL99AH/HL99AA/	HL70AH/HL70AA/HL67AH
		HL90AH/HL90AA	
Matsushita			SD65E
Embraco		EMI40CEP/EMI40CSC	EMI30CEP/EMI30CSC

COMPRESSOR PRESSURE TESTING DEVICE



To check the performance of compressors.

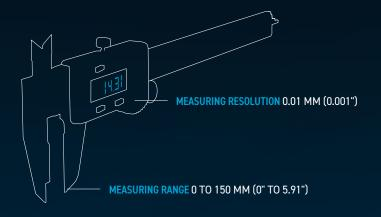
Scope of supply

- Pressure vessel with gauge (16 bar, filled with glycerine).
- adjustable safety valve.
- → Case.

Article name Article no. L13002291 KP-DG

USEFUL ACCESSORIES

DIGITAL CALIPER



PAGE 41 USEFUL ACCESSORIES

USEFUL ACCESSORIES

FLARING TOOL



- igoplus For easy and fast expansion of soft copper, aluminium or brass tubes with metric or imperial diameters.
- igoplus Suitable for tube outer diameters of 5 to 16 mm (3/16" to 5/8").

L1/002017 VRC2 D	Article no.	Article name
E14002017 VNO2.D	L14002017	VRC2.D

COLD RATCHET



Cold ratchet with usable spanners on both sides for 9/16" and 1/2" hexagon heads and 1/4" and 3/16" squares.

L14001251 k	KN-70081

USEFUL ACCESSORIES

COOLING SPRAY



In spray cans, for testing thermostats up to -50 °C (-58 °F).

Article no. Article name Contents L14000311BR-400 400 ml

DIGITAL CALIPER



Measuring range: 0 to 150 mm (0" to 5.91") Measurement units: Metric/ imperial.

Article no. Article name L14003948DGMS 150

REPAIR KIT



For sealing aluminium evaporators. Temperature resistant from -35 °C to 120 °C (-31 °F to 248 °F) and pressure resistant up to 84 N/mm².

Article no. Article name Contents L14000688AL-115 57 g (2 oz)

FIN COMB SET



For smoothing and cleaning of evaporator and condenser fins.

Article no. Article name

L14001031FCR6

NOTES

ONLINE-SERVICE

FOR FURTHER INFORMATION, PLEASE REFER TO OUR WEBSITE WWW.VULKAN.COM





AUTHORISED DISTRIBUTORS

www.vulkan.com/en-us/lokring/contact/





www.vulkan.com/en-us/lokring/videos/





TECHNICAL DOCUMENTATION AND SUBMITTAL

www.vulkan.com/en-us/lokring/downloads/technicaldocumentation-and-submittal





CATALOGUES & BROCHURES

www.vulkan.com/en-us/lokring/downloads/





www.vulkan.com/en-us/lokring/downloads/certificates/

IMPRINT

PUBLISHER:

VULKAN Lokring Rohrverbindungen GmbH & Co. KG Heerstraße 66, 44653 Herne / Germany + 49 (23 25) 922-155 E-mail: info.lok@vulkan.com

CONCEPT AND DESIGN:

Hackforth Holding GmbH & Co. KG **VULKAN Marketing** Heerstraße 66, 44653 Herne / Germany E-mail: marketing@vulkan.com

PREPRESS:

Hackforth Holding GmbH & Co. KG **VULKAN Marketing** Heerstraße 66, 44653 Herne / Germany E-mail: marketing@vulkan.com

VALIDITY CLAUSE


The LOKRING® tube connection technology represents a proven method of producing hermetically sealed metal-to-metal tube connections. The LOKRING® tube connections are mainly used in the refrigeration and air conditioning industries. The use of LOKRING® tube connection technology in other fields is to be discussed with VULKAN. VULKAN as the supplier is responsible for the qualitative delivery of the tube connections and tools which are ordered from this catalogue.

The purchaser is responsible for the use of the LOKRING® tube connections and tools as directed. The assembly has to be done accordingly to the instructions and exclusively with original LOKRING® parts. The present Service Equipment catalogue shall replace all previous editions, any previous printings shall no longer be valid. The data contained in this catalogue refers to the valid state of affairs in time of the copy deadline. Any changes due to technical progress are reserved.

Status: 06/2024

All duplication, reprinting and translation rights are reserved. Further remarks for the LOKRING® assembly are available on request.

Article no.: L19000322



www.vulkan.com/en-us/lokring/videos/